



PHILIPPINES DISCOVERY

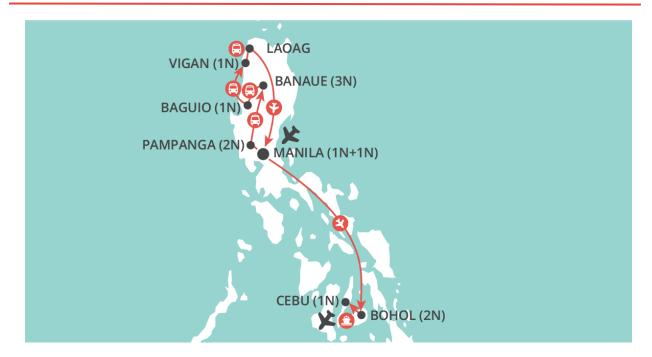
Go Beyond Tour | 15 Days | Physical Level 4

 ${\sf Manila-Pampanga-Banaue-Baguio-Vigan-Manila-Bohol-Cebu}$

On this 15-day adventure you will uncover stunning scenery — from the vivid green rice terraces of Luzon to the magnificent Chocolate Hills of Bohol and powder white beaches. Combined with intriguing history and remarkable culture, this tour will take you right into the heart of this magnificent destination and its people. Mabuhay!

- Visit Mt. Pinatubo's stunning volcanic crater lake
- Hike Luzon's scenic rice terraces
- Discover Vigan's preserved Spanish architecture
- Explore Bohol's scenic rivers and famous Chocolate Hills
- See Sagada's Hanging Coffins
- Meet tiny tarsiers at the Philippine Tarsier Sanctuary

TOUR MAP



PHILIPPINES DISCOVERY TOUR INCLUSIONS:

- Return international economy flights, taxes and current fuel surcharges (unless a land only option is selected)
- All accommodation
- All Meals
- All sightseeing and entrance fees
- All transportation and transfers
- English speaking National Escort (if your group is 10 or more passengers) or Local Guides
- Specialist advice from our experienced travel consultants
- Comprehensive travel guides

The only things you may have to pay for are personal expenditure e.g. drinks, optional excursions or shows, insurance of any kind, tipping, early check in or late checkout and other items not specified on the itinerary.

GO BEYOND TOURS:

Venture off the beaten track to explore fascinating destinations away from the tourist trail. You will discover the local culture in depth and see sights rarely witnessed by other travellers. These tours may take you away from the comforts of home, but will reward you with the experiences of a lifetime.

These tours include:

- Walking through classic sites
- Unique cultural experiences and encounters
- Off-the-beaten-track destinations



PHYSICAL LEVEL 4:

All our tours feature a physical rating to help you select the right holiday for you. To travel on any of our tours requires unaided mobility and the ability to stroll around the sights.

'Philippines Discovery' is rated as a physical level 4 tour. A good level of fitness is required as you need to be comfortable walking for 2-3 hours and covering longer distances. This itinerary requires a high level of fitness, and involves hiking and travelling to remote areas where tourist facilities are less developed.

- There will be periods of walking whilst sightseeing, often on steep and uneven ground.
- There are days of driving on rough unsealed roads or tracks, and a small number of days which involve driving over 5 hours.
- There are extended hikes on Day 4 and Day 6. Please see the itinerary for more information.

Of course, our local guides will always endeavour to provide the highest level of service and assistance; however, they cannot be expected to cater for customers who are unfit to complete the itinerary. If you require any more information about the pace of the tours, please contact our reservations team who will be happy to answer your questions.

JOINING YOUR TOUR:

The tour is 15 days in duration including overnight international flights in both directions as this is the most likely flight option from Australia. Please note, some flights may depart and arrive on Day 2.

Travellers booked on 'Land Only', the price includes your arrival/departure airport transfers if arriving/departing on the start and conclusion date of your tour, or when booking pre and post night accommodation with Wendy Wu Tours. Please email your international flight times to info@wendywutours.com.au so we can arrange your transfers accordingly.

Join the tour on Day 2 in Manila and end the tour on Day 14 in Cebu. Please refer to your final itinerary for more specific meeting instructions pertaining to your departure. An informal Welcome Dinner will be held on Day 2 of the itinerary. If you miss this due to your arrival time, all information will be provided to you at breakfast the following morning.

ITINERARY CHANGES:

It's our intention to adhere to the day-to-day itinerary as printed; however, the order of events or sightseeing may change as we look to improve our tours or as local conditions dictate. In these circumstances we'll make the best possible arrangements maintaining the integrity of your trip.



DETAILED ITINERARY

Days 1-2: Fly overnight to Manila

Meals: D

At Manila Airport, you will be met by your local guide and/or National Escort from Wendy Wu Tours. Together with all other group members who may be arriving at a similar time, you will transfer approximately 1 hour to your hotel. Your afternoon is at leisure until this evening's welcome dinner.

Early check-in is not included. Additional nights before and after your tour can be arranged. Please contact our Reservations team to book.



Day 3: Manila - Pampanga

Meals: B, L, D

This morning, enjoy a tour of Intramuros, the historic centre of Manila. The old walled city has been the base of many of the occupying empires who have held the Philippines in recent centuries, from the colonial Spanish period through the British Empire to the Japanese occupation of WWII, which commenced just a few hours after the attack on Pearl Harbour.

Much of the city was destroyed during the Battle of Manila in WWII, which was some of the fiercest



ground fighting that US troops saw in the Pacific Theatre. Today, it is a much-loved heritage site with many stories to tell.

Later, head north to the hills of Pampanga, where you can get to grips with Filipino flavours at a cooking class. Check in at your hotel before dinner.

Destination Information

Intramuros - At the time of the Spanish Empire, only the walled city of Intramuros was considered to be the true Manila; its name means 'within the walls'. This was the seat of the Spanish governorgeneral during the colonial period, and was considered the religious and cultural centre of the Spanish East Indies. It was also here that the Philippines Campaign was finally ended by the brutal, month-long Battle of Manila, resulting in the country's liberation from occupying Japanese forces.

The Philippines Campaign - Codenamed Operation Musketeer, the Philippines Campaign was the American, Mexican, Australian and Filipino campaign to defeat and expel the occupying Japanese forces from the Philippines in WWII. Japan's invasion of the Philippines had taken place within hours of the attack on Pearl Harbor in 1941.



San Agustin Church - Completed in 1607, this baroque Catholic Church is the oldest stone church in the Philippines and holds UNESCO World Heritage Status. It has survived many earthquakes, and served as a hospital for some of them; however, one tower finally succumbed to a series of major earthquakes in July 1880. Occupying Japanese forces used the church as a concentration camp for local hostages during the month-long Battle of Manila.

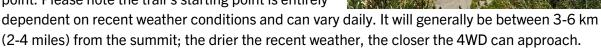
Fort Santiago - This defensive fortress was built by Miguel López de Legazpi, the Spanish conquistador and later Philippine governor-general, in 1571. During the later British occupation of the 1760s, it was used as the base of operations for the British Royal Navy. In WWII, the occupying Japanese forces utilised its dungeons and storage cells as a prison for hundreds of local Filipino prisoners, along with some 600 American POWs.

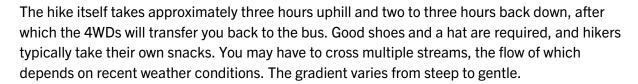
Pampanga — Located in the shadow of Mt Arayat, sitting on the wide plains of Central Luzon, Pampanga is known for its hot air balloon and lantern festivals, as well as its strong Christian traditions.

Day 4: Mt Pinatubo Hike

Early this morning, drive to the base of Mount Pinatubo to hike to the crater lake at its summit. You will travel to Capas Tourism Office (1 hour from the hotel), where the group will typically be required to take a blood pressure test before ascending. A first aider will usually join your group.

Transfer to 4WDs and drive to the trail's starting point. Please note the trail's starting point is entirely





You will spend around 45 minutes at the crater, depending on the pace of the group. The ascent must begin by 8am latest, and the descent must begin by noon latest - these are local safety rules. On the descent from the crater, pass through Tarukan Village, a settlement of the Aetas of Capas, who are among the 12 million indigenous peoples in the Philippines.

The guide will go at the pace of the group. However, if you prefer to stay in town and not join the hike, please let the guide know before the group's departure time from the hotel.



Meals: B, L, D



Destination Information


Mount Pinatubo - The eruption of this volcano in 1991 led to the evacuation of 20,000 people and great damage to the local communities. A decade or so later, the indigenous population returned to their ancestral lands to start rebuilding.

Day 5: Travel to Banaue

Meals: B, L, D

Today you will be on the road, transferring to the northern highlands (cordilleras) and gateway to the rice terraces of Banaue. En route, visit San Guillermo Church in the town of Bacolor. Despite being half-buried by volcanic flow in 1991, this Baroque church still serves as a local place of worship.

Arrive in Banaue. This highland region is the centre of Ifugao culture and home to dramatic rice terraces. The region features ancient mud-walled and stone-



walled rice terraces, surrounded by incredible mountain scenery.

Destination Information

Bacolor - This small town in Pampanga was restored following the eruption of Mt Pinatubo, and is known for the iconic San Guillermo Church.

Day 6: Rice Terrace Hike

Meals: B, L, D

This morning, board an 18-passenger jeepney and drive further up into the highlands. Enjoy a trek through the Hapao rice terraces. At the top of the terraces, arrive at a hot spring, where (if time permits) you can bathe in the stream before lunch.

The guide will select the exact hike based on the ability of the group. Trails may be slippery if wet, and you must go at your own pace.



Destination Information

Jeepney - The Philippines relied on utility vehicles in the pre-war period, but many of these were destroyed in the war. Consequently, the country began to rely on the use of U.S. military jeeps left over from the war, and these later evolved into the modern jeepney. The word "jeepney" is a portmanteau of 'jeep' and the pre-war slang term 'jitney' (a van used as a shared taxi or private minibus).


Meals: B, L, D

Meals: B, L, D



Day 7: Sagada Day Trip

After breakfast this morning take a drive to Sagada located a two-hour drive from Banaue via beautiful mountain passes. In this region, you will find the famous burial caves, as well as the hanging coffins suspended on rock faces. Enjoy a full-day tour before returning to the hotel in Banaue.



Destination Information

Sagada - This quaint region consists of breathtaking cloud-covered mountains, magnificent caves and dramatic waterfalls. The town is known as a quiet refuge and home to indigenous communities. Few conquistadors reached Sagada, which was protected for many years by its remote nature. There is very little local development; this is one of the few places in the Philippines that preserved its indigenous culture with relatively little colonial influence.

Hanging Coffins - This method of burial is an unusual ritual that has been practised by the local Kankanaey people for centuries. The elderly carve their own coffins from hollowed logs. After death, the bodies are placed in the fetal position. To qualify for such a burial, the deceased must have been a distinguished community leader. The height at which the coffin is placed reflects the deceased's social status.

Day 8: **Baguio, the City of Pines**

Check out of your hotel after breakfast and travel to the pleasant city of Baguio, which has several places of interest including a presidential mansion, market area, weaving workshops and the gardens of Burnham Park.

This interesting city began life as an American hill station in the 1900s, built on the site of an



indigenous town called Kafagway. The influence of American city planner Daniel Burnham remains obvious throughout the town, even a century on.

Destination Information

Baguio - Baguio, the City of Pines, is a university town which presents a welcoming blend of hill tribe culture and urban dwellers. It serves as a nice stopping point between the highlands and the coast, and its cooler climate means it was chosen as 'the summer capital of the Philippines'.



Day 9: Vigan Meals: B, L, D

Head to the coast today and arrive at the colonial settlement of Vigan - a charming UNESCO World Heritage town facing the South China Sea. Wander the cobblestone streets, lined with colonial houses, museums and pottery workshops. This is one of the best-preserved Spanish colonial towns in the Philippines.

Vigan has been a key location in many battles. It was a trading port long before the arrival of the Spanish in



the 16th century. It was recaptured by locals late in the 19th century, shortly prior to the American occupation. In WWII, it was one of the first places in the Philippines to be invaded by Japan (December 10, 1941) and not liberated until 1945.

Destination Information

Vigan - Vigan is a stroll through Spanish colonial history, and the thoroughfare of Crisologo Street is a wonderful spot to enjoy the local empanadas or ice cream.

Day 10: Laoag — Manila

Meals: B, L, D

Continue north to the city of Laoag for some light sightseeing and admire its coastal sand dunes. This afternoon, you will fly from Laoag to Manila, with one night in Manila before tomorrow morning's flight to Bohol.

**Please Note ** The local flight schedule has recently improved. Where possible, Wendy Wu Tours will instead book a same-day onward connection to Bohol, increasing your time in Bohol to 3Nights



instead of the scheduled 2Nights. If this is the case, please note that you will be required to collect your luggage and check in for the second flight again in Manila.

Destination Information

Laoag – Laoag is a northern city known for its nearby sand dunes and UNESCO church

Meals: B, L, D

Meals: B, L, D



Day 11: Bohol & Panglao

Fly to Bohol and explore the charms of Panglao island (connected to Bohol's main island by road bridge). See the stalactite-studded Hinagdanan Cave and the lovely Bohol Bee Farm, where you might like to try an organic ice cream while admiring the glittering ocean views. Any time before dinner is at leisure.



Destination Information

Panglao Island — This island is connected to Bohol by road bridge. It is known for picture perfect beaches, including the vibrant Alona Beach, which is a popular spot for a cocktail.

Hinagdanan Cave - This atmospheric limestone cave is a popular spot thanks to its tiny, crystalclear lagoon, some 12 metres deep. It was once used as a hideout for locals during the Japanese occupation of the Philippines in WWII. Please note that the limestone is naturally slippery and good footwear is recommended.

Bohol Bee Farm - This rustic organic farm is well-known on the island for its homemade honey products, produced by the farm's bees, as well as its variety of unique ice cream flavours such as malunggay (moringa), jackfruit, durian, lemongrass, pandan and more.

Day 12: Bohol Countryside Tour

Venture out on a tour of the countryside. Admire the iconic Chocolate Hills, a rolling geological landscape of dome-shaped hills, before joining a lunchtime river cruise. Later, continue to the Philippine Tarsier Sanctuary in Corella to learn about conservation efforts to protect the world's second smallest primate.



Destination Information

Chocolate Hills – A scenic geological formation with hundreds of round hills, spread over an area of more than 50 sq kilometres. They are covered in green grass that turn brown during the dry season and resembles chocolate drops, hence the name.

Tarsier Sanctuary — As the smallest primate in the world, tarsiers are intriguing creatures with large round eyes and long fingers. The sanctuary is essentially a large forest run by the Philippine Tarsier Foundation and dedicated to the conservation of the endangered animals and their habitat.

Meals: B, L, D



Day 13: Cebu Island

Take the ferry to Cebu and enjoy a short city tour. Stop for a photo opportunity at the Roof of Cebu, the highest point on the island, where you can enjoy a refreshing beer as you take in the incredible views. Check into your hotel before this evening's farewell dinner.



Destination Information

Cebu — The 'second city' in the Philippines is a bustling commercial centre, with lively bars, eateries and shopping opportunities.

Day 14-15: Depart Cebu

Meals: B

After breakfast this morning, today is at your leisure until it is time to transfer to the airport for our flight back to Australia. Due to flight schedules, you may arrive home on the following day.

Late check-out is not included. Additional nights' before and after your tour can be arranged. Please contact our Reservations team to book.





PHILIPPINES TRAVEL INFORMATION

VISAS:

Visas are not required for Australian passport holders for entry into Philippines for stays of up to 30 days. However, all travellers must complete the immigration and health arrival card (eTravel form) before departure to the Philippines.

Once completed, this form will generate a QR code which must be presented at check-in and on arrival in the Philippines (the eTravel QR code can be printed). You must complete the registration a maximum of 72 hours before arrival in the Philippines on the e-Travel online portal: https://etravel.gov.ph/

Please note, you must also register your departure from the Philippines on the e-Travel online portal within 72 hours (but not less than 3 hours) before your scheduled departure.

Please be advised that your passport must have at least six months validity left on it when you arrive back into Australia.

Visa procedures and requirements may change at any time. These changes are often made by the relevant embassy or consulate, Wendy Wu acts as a third party and has no influence on the process of a visa. Wendy Wu Tours does not accept responsibility for lost or undelivered items.

INSURANCE:

We strongly recommend that you take out a policy as soon as you pay your deposit. Wendy Wu Tours cannot in any way be made liable for any additional cost incurred by the customer on any tour due to the customer not having adequate travel insurance.

We also encourage all customers to take a copy of their travel insurance documents (especially relevant international contact numbers) with them while on tour. We advise that you check the inclusions and procedures for lodging claims prior to your departure. These documents should be stored separately from the original.

EATING IN THE PHILIPPINES:

Southeast Asia is home to an incredibly rich food history. The local cuisine is known for its intense flavours, spices and some of the freshest ingredients you can find. In general, meals include either rice or noodles and are packed full of flavour. The Philippines in particular, have some excellent local dishes worth trying such as tasty curries, fresh seafood dishes and lechon (suckling pig), mechado (beef) and fritada (pork or chicken prepared with vegetables).



The cuisine in the Philippines is typically has a mix of both Chinese and Spanish influences with unique Filipino twists that make for some memorable dining experiences. Like many other Asian nations, rice is a staple and usually prepared at most meals. The Philippines is also known for its desserts as the ice cream and smoothies are famous for being both refreshing and delicious.

Your itinerary has been carefully crafted to introduce you to a range of local dishes and we hope that you enjoy the culinary adventure ahead. Those with dietary requirements will be well catered for - just make sure to inform your booking agent of any specific requirements well in advance of your trip.

All the restaurants we visit will be researched and inspected regularly to ensure that they follow the strictest health, cleanliness, and safety guidelines. Please read your travel guide, which you will receive with your final documents for more information about eating in Southeast Asia. We recommend that when it comes to Asia food, you stay open minded and try to be adventurous.

ACCOMMODATION:

Your accommodation is selected for convenience of location, comfort or character, and can range from a business hotel in one city to a large rural hotel to a boutique-style beach resort. In more remote areas, accommodation may be of a lower standard and may not have all Western amenities. Hotels are generally rated as local three to four-star standard, but please note that there is no international classification system for hotels and differences in facilities and quality do exist between Australia and the Philippines. All group tour hotels have private western bathroom facilities, air conditioning in the hotter regions, TV and a telephone.

If you experience any difficulty, please speak to your National Escort. Rest assured that all hotels used by Wendy Wu Tours are regularly inspected by our staff and our partners to ensure that standards meet your needs. Please note that double bed requests can be made at the time of booking, but can't be guaranteed.

TRANSPORT:

Coaches: Coaches with air conditioning are used on our group tours for city sightseeing, short excursions to the countryside and longer transfers where necessary. Smaller minivans and jeepneys are used for excursions in the highlands. Roads in the Philippines have generally improved over recent years, but traffic and/or weather conditions may extend driving times. For this reason, the timings listed in the itinerary are approximations only. Roads around Sagada and the Cordilleras region are of poorer quality than more populated parts of the Philippines.

Planes: Internal flights are based on economy class with reputable airlines.

PORTERAGE:

Please be aware that porterage is not included on our tours in Japan. You will therefore need to be able to handle your own luggage within the hotel and when using transportation like trains and coaches.



DEVELOPMENT IN THE PHILIPPINES:

Although the Philippines is developing quickly, it still lacks the international standards of civil infrastructure and tourist facilities in some areas. Concepts of personal responsibility are also different to those in the Australia. Consequently, tourist and public facilities may not uphold the same safety standards as in Australia; for example, you may see a hole in the road without a warning sign or safety barricade. All of our suppliers meet local safety standards as a minimum. We want you to have an enjoyable holiday, so we ask that you take extra care, use your common sense, refer to notices and follow advice from your local guides.

GROUP SIZE:

Most of our groups consist of 10 travellers or more and will be accompanied by both a National Escort and local guides. There will be no more than 18 travellers in each group although you may encounter other Wendy Wu Tours groups while you are travelling.

All our departures are guaranteed to operate with a minimum of 8 travellers booked (unless cancelled due to factors beyond our control). However, at our discretion, we may operate departures with a smaller group size as we try to operate advertised departures wherever it is viable to do so. For groups with fewer than 10 travellers, departures will operate with local guides only.

TIPPING POLICY:

Local tipping isn't customary in the Philippines. However, this can often lead to awkwardness in knowing when it is appropriate to tip and how much, as well as ensuring you have a suitable amount of change available at the time.

For your convenience, with years of experience in providing the best customer service, Wendy Wu Tours operates a kitty system on our Group Tours so your National Escort will look after this aspect of your trip for you. It also ensures that the amounts paid are reasonable for you but still fair for the local people. The amount stated on each Group Tour page will be advised again on your final documentation.

PUBLIC HOLIDAYS:

If you are travelling within the below Philippine public holidays, please note that celebrations can last a couple of days and during these times some businesses will be closed. Coach, air and train travel may also be affected. Tourist attractions will be open but may be crowded. Lunar New Year 29 January 2025, Bataan Day is on 9th April every year, Philippines Independence Day 12th June and Bonifacio Day is celebrated on 30th November.



SOUVENIRS:

We want to be able to give you an opportunity to buy souvenirs, so we include some stops at museums or exhibitions which demonstrate a craft or product unique to that region with pieces available to buy. We understand that souvenir hunting is not for everyone, so we aim to take you to places, which hold local interest. We trust you will enjoy these opportunities to learn about local arts and crafts and understand their historical and cultural importance.

LUGGAGE:

All travellers are limited to two items of luggage each: a suitcase with a maximum weight of 20kg and one piece of hand luggage with a maximum weight of five kilograms. It is essential that your luggage is lockable. Please note that authorities will only allow bottles onto the aircraft if they have been checked in as main baggage. Bottles in hand luggage may be confiscated.

PERSONAL EXPENSES AND OPTIONAL TOURINGS:

Personal Expense - You will need to take some extra money to cover drinks, laundry and souvenirs, plus any additional sightseeing that may be offered to you. Based on the advice of previous customers an approximate amount of AU\$250 per person, per week should be sufficient; however, for those that cannot resist a bargain, consider allocating a higher amount.

It is highly recommended that extra care and attention is paid when exchanging money when travelling to cities outside of the main cities. US Dollars and Australian Dollars can be exchanged at Manila Airport and in some hotels, provided the Australian currency is new and undamaged. We suggest exchanging your money before travelling to smaller towns, as exchange facilities can be very limited. The local currency is the Philippine Peso, although tipping can be done in US Dollars. Your National Escort will remind you to do this before departure.

VACCINATIONS AND YOUR HEALTH:

We recommend that you contact either your GP or Travelvax (1300 360 164) for advice on vaccinations and travel health. Travelvax has a comprehensive website that you may also find useful www.travelvax.com.au

BEFORE YOU LEAVE:

We strongly recommend registering your travel plans with www.smartraveller.gov.au as in the event of an emergency, Australian Consular assistance will be more readily available. You can also access the Australian Government's travel advisory service for up to date information about your destination on the same website.



AFTER YOUR BOOKING:

Once you have booked with Wendy Wu Tours, you will receive an email with your confirmation invoice, along with a link to our website where you can find your visa information (if applicable) and other important information. Your final documentation pack will be sent to you approximately 2 weeks prior to departure.

Updated: October 2024